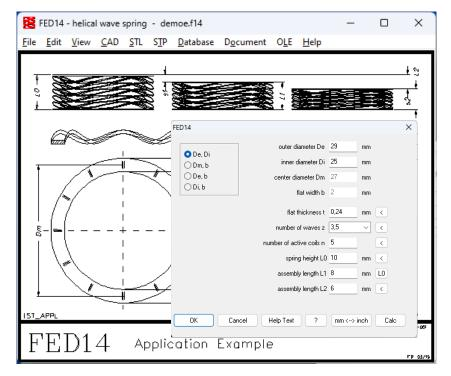
F E D 1 4

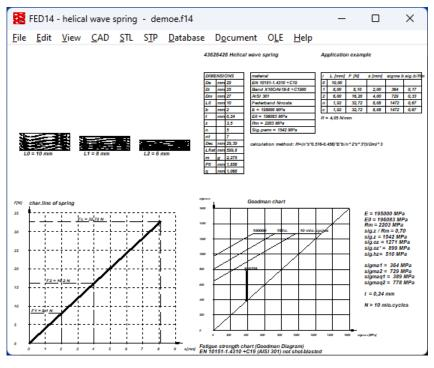


Software for Helical Wave Springs

for Windows

© Copyright 1999-2024 by HEXAGON Software, Kirchheim, Berlin, Neidlingen





Calculation of Helical Wave Springs

FED14 calculates helical coiled wave springs of flat spring material. Crests of the coiled waves must lay exactly on each other, therefore the number of waves per turn must always be x.5, preferred 2.5 or 3.5 or 4.5 waves. FED14 calculates spring rate, loaddeflection diagram, and bending stress for axial load of the helical wave spring Input data are inner and outer coil diameter, flat thickness, number of waves per turn, number of turns (coils), and spring length L0. FED14 calculates load and bending stress for operating length L1 and L2. Inactive end coils (unwaved) may also be considered.

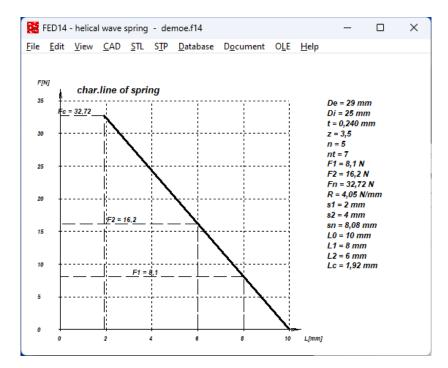
Pre-Dimensioning

In Pre-Dimension, you can calculate dimensions of a helical wave spring by input of only one or two spring loads and spring deflection or stroke. By means of coil ratio, stress safety sigmaz/sigma2, block safety sc/s2 and number of waves you can modify the calculated dimensions.

Material Database

Material properties of the most important flat spring materials (tensile strength, permissible shear stress and bending stress as function of material thickness, modulus of elasticity, density) are stored in the integrated material database. The dbf file may be extended and modified by the user.

fed9wst.dbf material			- 0		
ile ⊻iew <u>H</u> elp					
H H F	Search Search	Next 12 /57	OK Cancel		
NAME1	NAME2	NAME3	NAME4		
EN 10151-1.4310 +C19	strip X10CrNi18-8 +C1900	AISI 301	stainless steel		
EN 10151-1.4568 +C17	strip X7CrNiAl17-7 +C1700	17-7 PH	stainless steel		
EN 10151-1.4401 +C13	strip X5CrNiMol7-12-2 +C1300	AISI 316	stainless steel		
EN 10089 38517	hot-rolled spring steel	1.5023			
EN 10089 55SiCr6	hot-rolled spring steel	1.7102			
EN 10089 61SiCr7	hot-rolled spring steel	1.7108			
EN 10089 55Cr3	hot-rolled spring steel	1.7176			
EN 10089 51CrV4	hot-rolled spring steel	1.8159			
EN 10089 52CrMoV4	hot-rolled spring steel	1.7701			
EN 10089 60SiCrV7	hot-rolled spring steel				
EN 1654 CuSn6 R720	CW452K-R720	2.1020.39			
EN 1654 CuZn36 R630	CW507L-R630	2.0335.39			
EN 1654 CuBe2 R1310	CW101C-R1310	2.1247.97			
EN 1654 CuCo2Be R820	CW104C-R820	2.1285.97			
EN 10132-4 C555 +QT	cold-rolled steel strip	1.1204			
EN 10132-4 C60S +QT	cold-rolled steel strip	1.1211			
EN 10132-4 C675 +0T	cold-rolled steel strip	1.1231			



	4 - helical	wave spri	ng - d	emoe.f14		_		\times
ile <u>E</u> dit	t <u>V</u> iew	CAD ST	IL S <u>t</u> p	<u>D</u> atabase	D <u>o</u> cumer	nt O <u>L</u> E	<u>H</u> elp	
HEXAGON	FED14 - H	helical wave	spring	V2.8				
		ເປັ້ມແມ່ນເມື່ອງ			ne ce ce			
£								րերությունը։ Արանությունը ներեներինը ներեներինը ներեներինը։ Արանությունը ներեներինը ներեներինը ներեներինը ներեն
c						DIMENSIO De mm Di mm Dm mm L0 mm b mm	29 25 27 10	e C
in Booking and the use in Booking with- the the payment event of the grant odd or dealign.			<i>il.</i> 0	r.		z n nt	0,24 3,5 5 7 29,39	հայհահահահա
gring the date and the use to there? are follower with- a memory to the strength of the read in the event of the grant of utility model or design.	number	of waves/co of active co of inactive (ils: n =	5		z n nt Dec mm Lflat mm m g	3,5 5 7 29,39 599,8 2,275	երոնասեստեստեստեստեստե
the constant and purple it to other and the use the constant theref, an facturation with- the constant the state to the symmetric a ray material for the event of the grant a ray for other other withing model or design.	number number	of active co of inactive EN 10151-1	ils: n = end coils	5 :: nE = 2 :19 Band X10Crl	Ni 18-8 +C 190	z n nt Dec mm Lflat mm m g P0 mm	3,5 5 7 29,39 599,8 2,275 1,856	անականունունունունունունունունուն
decount and grift is obtained and the use or of the content thereof an obtained and the use hearty. The content thereof and for dual provide the second of a utility model or dealign. It gas and and of a utility model or dealign. It	number number material:	of active co of inactive EN 10151-1	ils: n = end coils 1.4310 +0	5 :: nE = 2 :19 Band X10Crl	Ni 18-8 +C 190	z n nt Dec mm Lflat mm m g P0 mm	3,5 5 7 29,39 599,8 2,275 1,856	հայնականականությունությունությունությունությունությունությունությունությունությունությունությունությունությունո
This document and the pricing the obtained and the use a subtraction of the contents there(is are foreholdere with- a subtraction CRRs are marking the paryment of the regulatedion of a subtry model or design. To the regulatedion of a subtry model or design.	number number material:	of active co of inactive EN 10151-1	ils: n = end coils 1.4310 +0	5 5 19 Band X10Cri Nirosta County	Ni 18-8 +C 190	z n nt Dec mm Lflat mm m g P0 mm	3,5 5 7 29,39 599,8 2,275 1,856	հորհակակակակակակակակակակակակակակակ
They of the incompares and and they are possible and the same present attraction of a unity model of the grant attraction and a same at a same at a same at a same at a same at a same at a same at a same at a same at a same at a same at a same at a same at a same at a same at a same at	number number material:	of active co of inactive EN 10151-1	ils: n = end coils 1.4310 +0	5 :: nE = 2 :19 Band X10Crl	Japanen Ty Daven	z n nt Dec mm Lflat mm m g P0 mm	3,5 5 7 29,39 599,8 2,275 1,856	որդությունությունությունությունությունությունությունությունությունությունությունությունությունությունությունու
Cropping on District according and and provide the according the analysis of the according the state of the strength of the state of the strength of the stre	number number material:	of active co of inactive EN 10151-1	ils: n = end coils 1.4310 +0	5 5 79 Band X10Cri Nirosta Summing Summing The Legiturence y the	Japanen Ty Daven	z n nt Dec mm Lflat mm m g P0 mm q mm	3,5 5 7 29,39 599,8 2,275 1,856	որդուրությունը է են

Load-deflection diagram

FED14 calculates characteristic line of spring (loaddeflection diagram) as function of spring travel and spring length.

Goodman-Diagram

If dynamically loaded, Goodman diagram is useful to calculate fatigue strength safety and bearable load cycles of the spring.

Quick View

In Quick View, spring data and calculation results, drawings and diagrams are printed altogether on one screen.

Text Printout

Input data and calculation results with spring travel, spring length, spring load and stresses for different spring positions may be printed, saved as text or HTML file, or exported to Microsoft Excel.

Production Drawing

FED14 generates a production drawing of the helical wave spring with all dimensions. Drawing header according to ISO 7200 contains description and modifications as entered in FED14.

Spring Drawing

FED14 generates a true-scale drawing of the helical wave spring that can be exported to your CAD system as DXF or IGES file.

HEXAGON-Help System

Auxiliary text and images are available for all dialogue windows. If error messages occur, you can get description and remedy suggestion.

Interfaces

All drawings and diagrams can be saved as DXF or IGES file to be loaded with CAD programs. The OLE interface lets you import/export data from/to Excel.

Export Formats

DXF, IGES, HTML, TXT, DBF, Excel, F14.

System Requirements

FED14 is available as 32-bit app or as 64-bit app for Windows 11, Windows 10, Windows 7.

Scope of Delivery

FED14 program with database files, example applications and help images, user manual (pdf), non-expiring perpetual license.

Software Maintenance

FED14 is constantly being improved and updated. Registered users will be informed about news, and can get new versions at a reasonable update price.

Guarantee

HEXAGON gives a 24 month guarantee on full functionality of the software. We provide help and support by email without extra charge.